Racing Injuries – Reporting and Prevention

University of Arizona Race Track Industry Program 35th Annual Symposium on Racing & Gaming

Rick M. Arthur, DVM

Equine Medical Director for the California Horse Racing Board

School of Veterinary Medicine

University of California

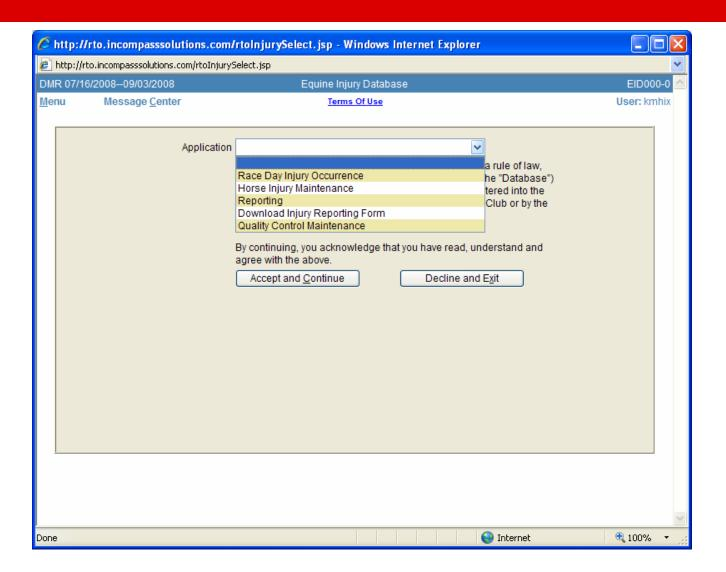
Davis, CA

Equine Injury Database (EID) & Pre-race Exam Module

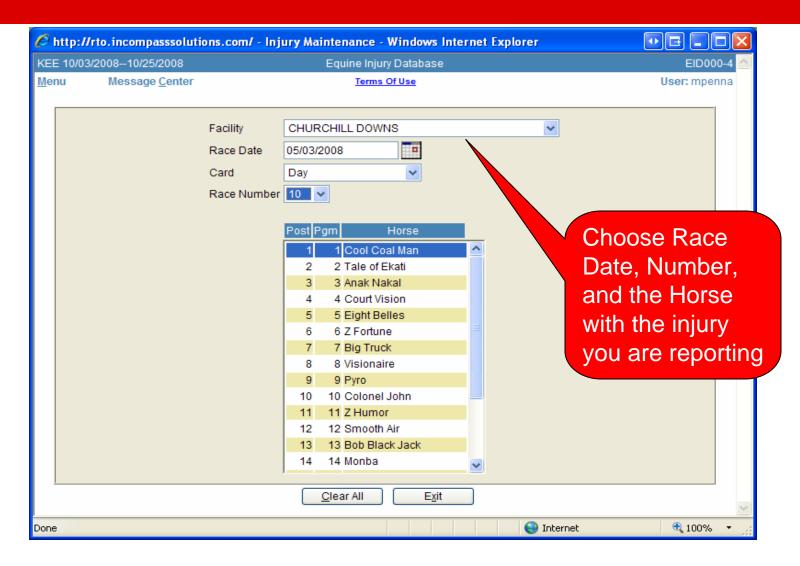
Equine Injury Database

- The Equine Injury Database is a module of InCompass' Race Track Operations Software ("RTO") program which is in place at most racetrack in the United States and Canada.
- This allows the injury reports to be tied to race information via Equibase data and horse and pedigree information via The Jockey Club.
- For more information on RTO, please visit <u>www.incompass-solutions.com</u>.

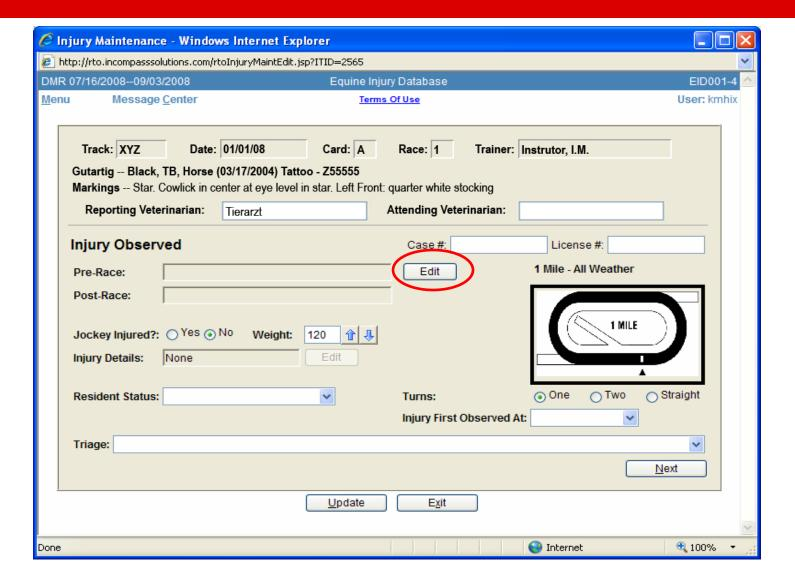
Main Menu

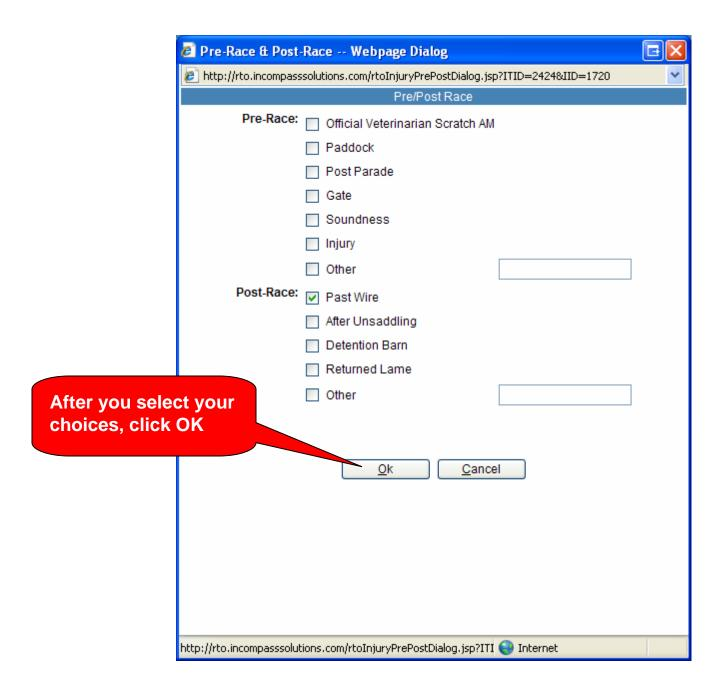


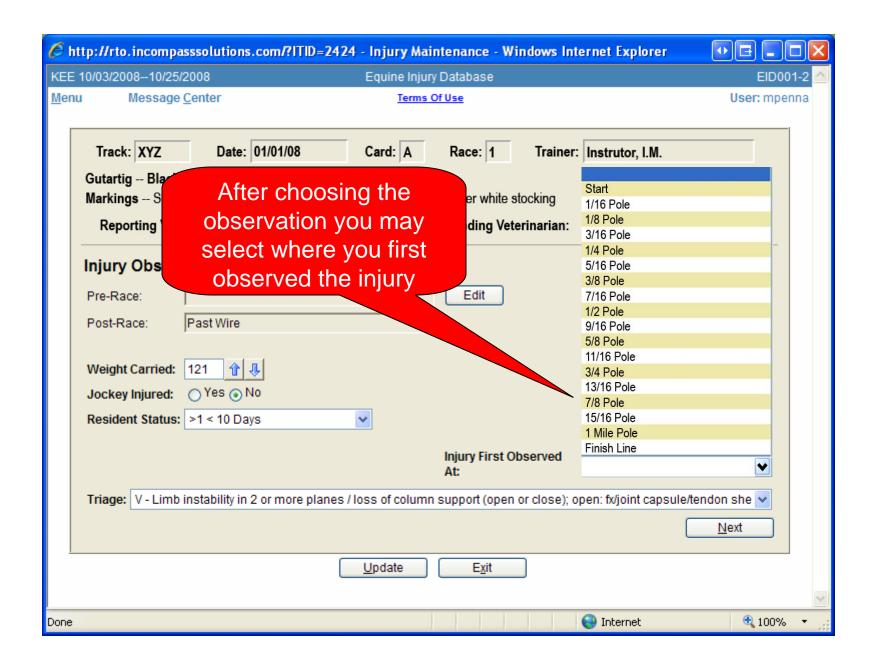
Race Day Injury Occurrence

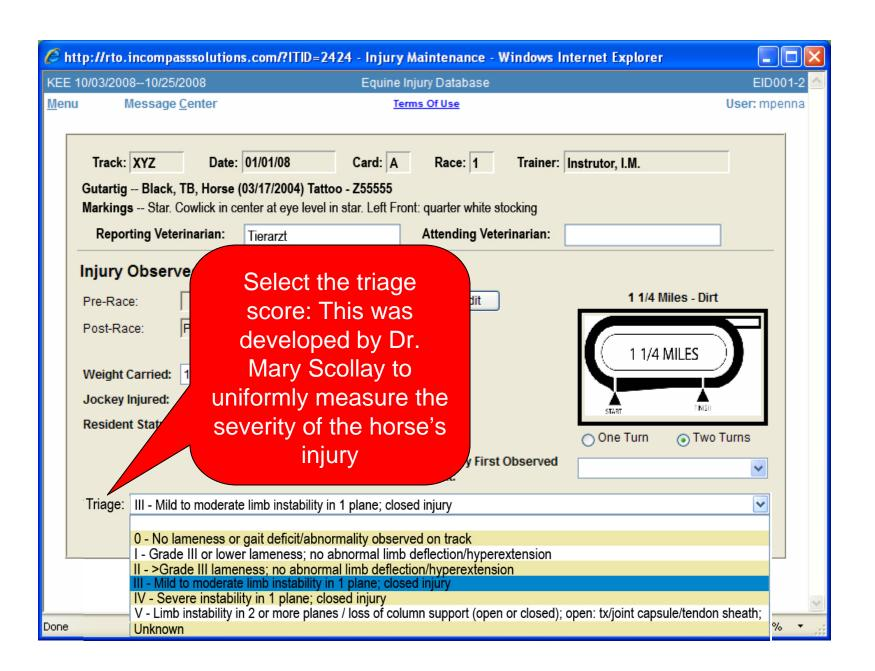


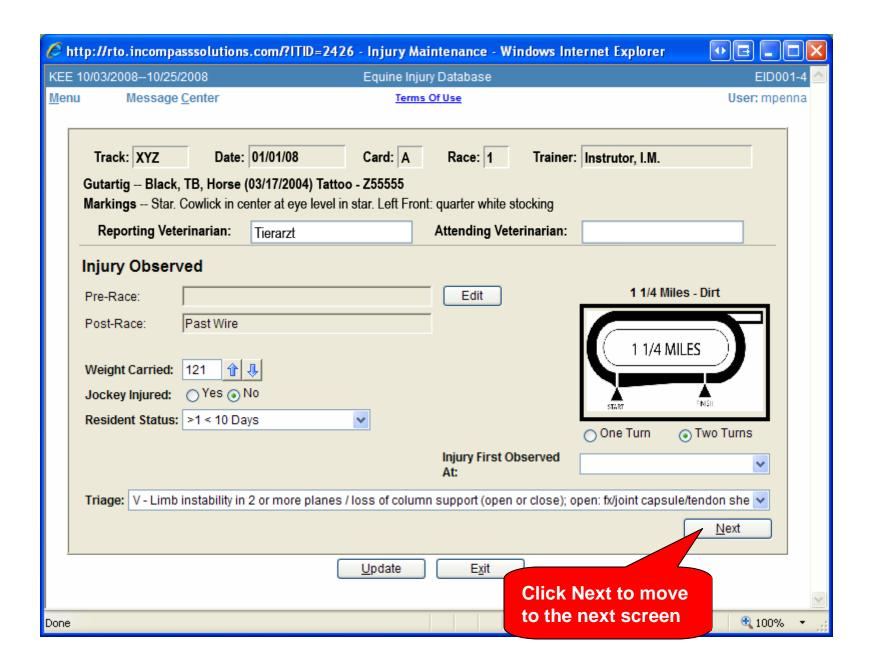
First Screen: Injury Observed



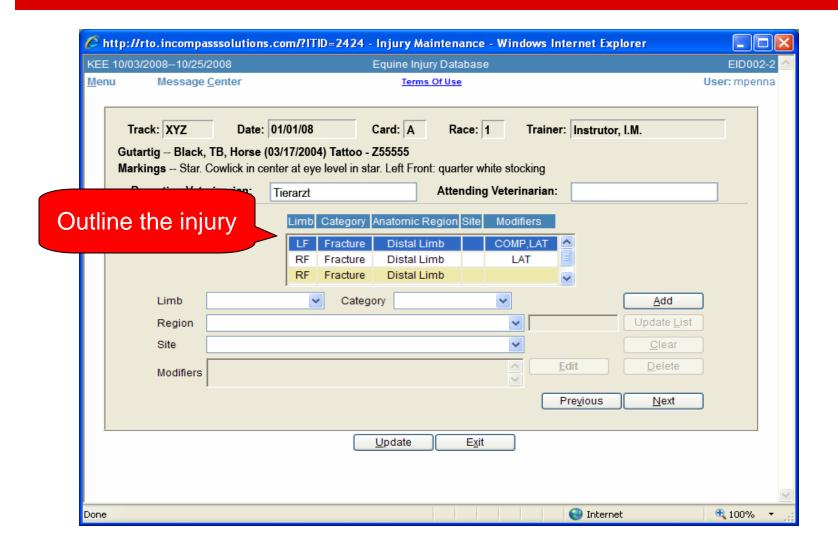


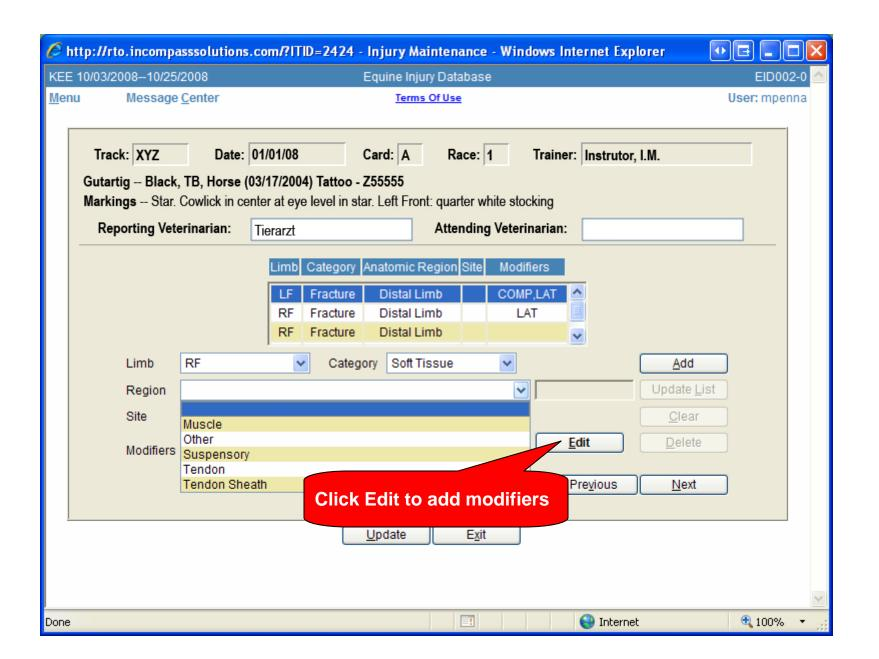


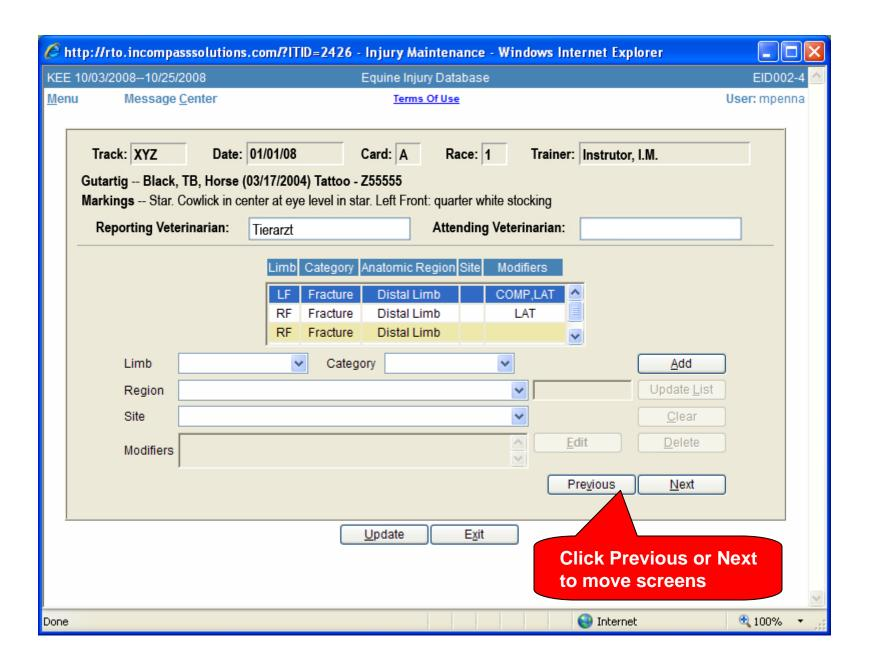




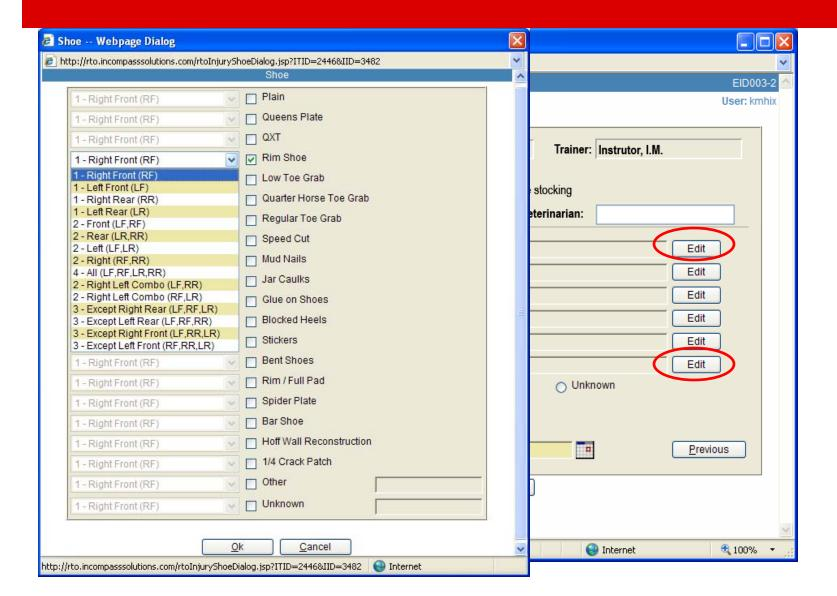
Second Screen: Injury Description



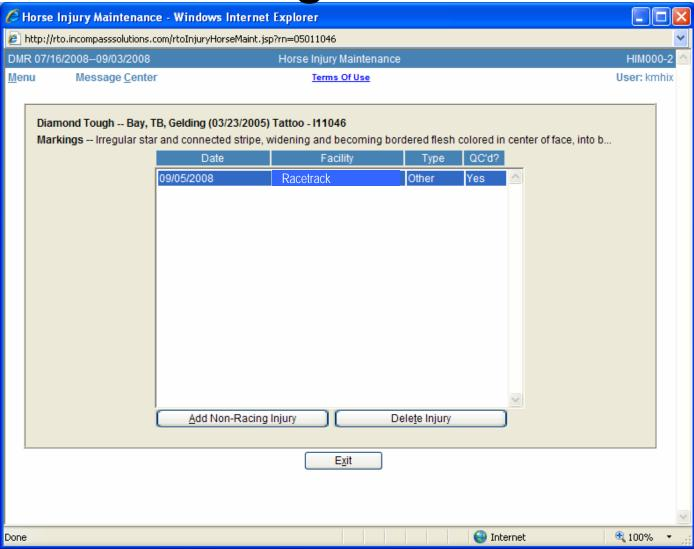




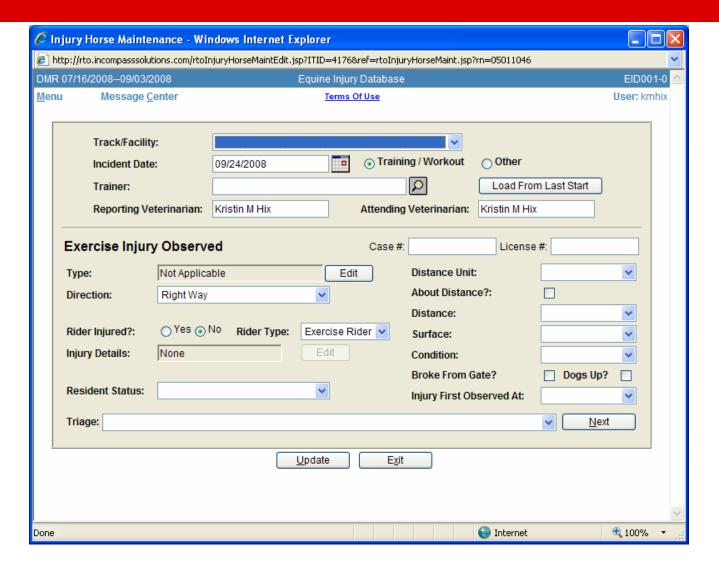
Third Screen: Incident Information



Non-Race Related Injury: Training or Other



First Screen: Injury Observed




Other Options Available in EID

- Reporting: Download a variety of reports for quality control and statistical summary purposes.
- <u>Download Injury Reporting Form</u>: Download paper injury reports to be used in the field and then entered into the Database.
- Quality Control Maintenance: Ensure data is being fully and accurately reported into the EID.

http://rto.incompasssolutions.com/

Pre-race Exam Module

http://rto.incompasssolutions.com/



Southern California Equine Foundation

Private Practitioner Injury Reporting Program

All Fatalities by Activity

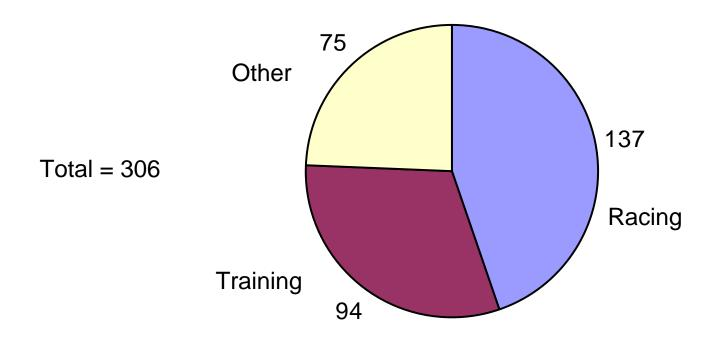


Figure 1

Fatalities by Organ System

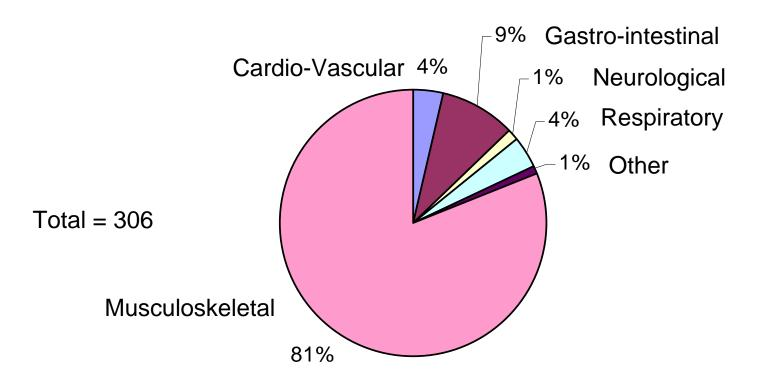


Figure 2

Racing & Training Fatalities by Breed

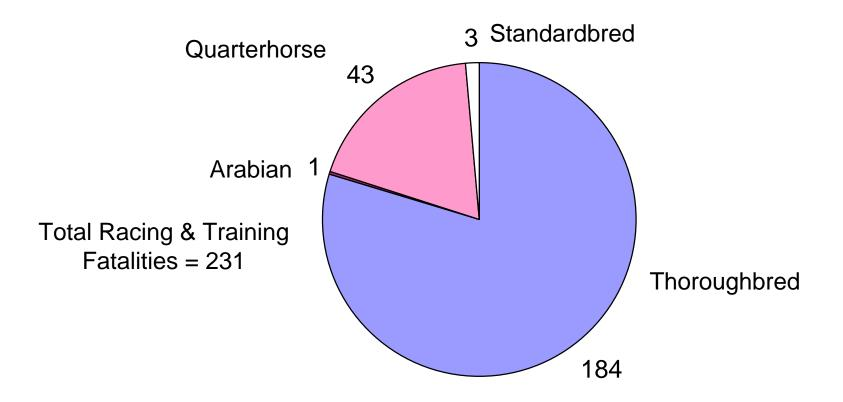


Figure 3

Racehorse Fatalities

A total of 229 fatalities was reported during the period 11/6/02 to 11/9/03.

Associations	Breed of Horse				Occurred During				
Thoroughbred	ТВ	QH	ST	APP	AR	P	RACE	TRAIN *	отн*
Los Angeles Turf Club/SA	37						13	20	4
Churchill Downs Operating Co./HP	33						8	15	10
Del Mar Thoroughbred Club/DM	13						8	3	2
Oak Tree Racing Assn./SA	8						2	2	4
Churchill Downs Fall Operating Co./HP	21						7	12	2
Bay Meadows Operating Co./BM	16						7	7	2
Bay Meadows Operating Co. (Fall)/BM	10						5	3	2
Pacific Racing Assn./GGF	28						15	8	5
Harness									
Capitol Racing LLC/CE**									
Quarter Horse									
Los Alamitos Quarter Horse Racing Assn./LA	11	19		1		1	19	3	10
Fairs									
Stockton	2						1	1	
Pleasanton	4						1	3	
Vallejo	3						2		1
Santa Rosa	1						1		
San Mateo	5						4		1
Ferndale***									
Cal Expo	7	1					4	1	3
Pomona	5						2	3	
Fresno	3						3		
Totals	207	20	0	1	0	1	102	81	46
Total Fatalities 229	229 229								

TB - thoroughbreds QH - quarter horses ST - standardbreds APP - appaloosas AR - Arabians P - paints

^{*} Training and other fatalities include fatalities that occurred at auxiliary training facilities.

^{**} Statistics not available. *** Zero fatalities.

Fatalities by Track & Surface

Track	RACING			1	RAINING	ŗ	OTHER	TOTAL	
	Dirt	Synthetic	Turf	Dirt	Synthetic	Turf			
Bay Meadows	17		2	2		0	7	28	
Cal Expo (Sacramento)	2			1			1	4	
Del Mar		2	4	0	6	0	1	13	
Fairplex (Pomona)	3			7			8	18	
Ferndale	0			0			0	0	
Fresno	2			0			0	2	
Golden Gate Fields		15	1		14	0	13	43	
Hollywood Park		12	3	2	26	0	7	50	
Los Alamitos	50			10			20	80	
Pleasanton	1			5			3	9	
San Luis Rey Downs				1			0	1	
Santa Anita		14	6	1	17	0	13	51	
Santa Rosa	2		1	1			1	5	
Stockton	0			0			0	0	
Vallejo (Solana)	0			1			1	2	
TOTAL	77	43	17	31	63	0	75	306	

Table 1

Trainers with More Than 4 Fatalities between July 1, 2007 to June 30, 2008

Last Name	First Name	Racing	Training	Other	Total	Breed	California Starts
		5	6	4	15	ТВ	1082
		6	1	2	9	TB/QH/AR	575
		5	1	2	8	TB/QH/AR	752
		0	5	3	8	ТВ	299
		4	0	3	7	TB/QH	578
		4	0	2	6	ТВ	613
		3	2	1	6	ТВ	901
		4	0	1	5	ТВ	351
		4	0	1	5	TB/QH/AR	95
		3	1	1	5	TB/QH	440
		2	3	0	5	ТВ	305
		2	3	0	5	ТВ	638
		2	0	2	4	TB/QH	168
		2	2	0	4	ТВ	517
		1	1	2	4	TB/QH	293

Veterinarian's List

https://www.simo-central.com/CHRBPublicReport.jsp